

A35371	•	-	-	-	-
base number	Color	Finishes (Diamond)	Finishes (Triangle)	Finishes (Circle)	Reflector

- 1.To build a product code in our configurator select the specify button on the base model # product page
- 2. To build a manual product code on this datasheet choose from the options listed below in blue font and add the suffix to the base model #

GENERAL

Series: Bioniq	
Subseries: Bioniq Square Deep Comfort	
Brand: Prolicht	
Division: Architectural	
Mounting Type: Recessed	
Mounting Location: Ceiling	
Subcategory: Downlight	

Mounting Location: Ceiling Subcategory: Downlight PHYSICAL Shape: Square Length (mm): 119 Length (in): 4 11/15 Width (mm): 119 Width (in): 4 11/16 Depth (mm): 150 Depth (mm): 150 Depth (in): 5 1/6 Ceiling Thickness (mm): 10 / 12.5 / 15 Ceiling Thickness (in): 3/8 or 1/2 or 9/16 Min. Recessing Depth (mm): 170 Min. Recessing Depth (in): 6 11/16 Light Distribution: Downlight Weight (kg): 0.69 Weight (lbs): 1.5	mounting Type: Recessed
PHYSICAL Shape: Square Length (mm): 119 Length (in): 4 11/16 Width (mm): 119 Width (in): 4 11/16 Depth (mm): 150 Depth (in): 5 1/8 Ceiling Thickness (mm): 10 / 12.5 / 15 Ceiling Thickness (in): 3/8 or 1/2 or 9/16 Min. Recessing Depth (mm): 170 Min. Recessing Depth (in): 6 11/16 Light Distribution: Downlight Weight (kg): 0.69 Weight (lbs): 1.5	Mounting Location: Ceiling
Shape: Square Length (mm): 119 Length (in): $4^{11}/_{16}$ Width (mm): 119 Width (in): $4^{11}/_{16}$ Depth (in): $5^{11}/_{16}$ Depth (mm): 150 Depth (in): $5^{11}/_{6}$ Ceiling Thickness (mm): $10 / 12.5 / 15$ Ceiling Thickness (in): $3/8$ or $1/2$ or $9/16$ Min. Recessing Depth (in): $6^{11}/_{16}$ Light Distribution: Downlight Weight (kg): 0.69 Weight (lbs): 1.5	Subcategory: Downlight
Length (mm): 119 Length (in): $4^{11}/_{16}$ Width (mm): 119 Width (in): $4^{11}/_{16}$ Depth (mm): 150 Depth (in): $5^{7}/_{8}$ Ceiling Thickness (mm): $10 / 12.5 / 15$ Ceiling Thickness (in): $3/8$ or $1/2$ or $9/16$ Min. Recessing Depth (mm): 170 Min. Recessing Depth (in): $6^{11}/_{16}$ Light Distribution: Downlight Weight (kg): 0.69 Weight (lbs): 1.5	PHYSICAL
Length (in): $4^{11}\!\!/_{16}$ Width (mm): 119 Width (in): $4^{11}\!\!/_{16}$ Depth (mm): 150 Depth (in): $5^{7}\!\!/_{8}$ Ceiling Thickness (mm): $10 / 12.5 / 15$ Ceiling Thickness (in): $3/8$ or $1/2$ or $9/16$ Min. Recessing Depth (mm): 170 Min. Recessing Depth (in): $6^{11}\!\!/_{16}$ Light Distribution: Downlight Weight (kg): 0.69 Weight (lbs): 1.5	Shape: Square
Width (mm): 119 Width (in): $4^{11}\!$	Length (mm): 119
Width (in): $4^{11}\!\!/_{16}$ Depth (inm): 150 Depth (in): $5^{7}\!\!/_{8}$ Ceiling Thickness (mm): $10 / 12.5 / 15$ Ceiling Thickness (in): $3/8$ or $1/2$ or $9/16$ Min. Recessing Depth (mm): 170 Min. Recessing Depth (in): $6^{11}\!\!/_{16}$ Light Distribution: Downlight Weight (kg): 0.69 Weight (lbs): 1.5	Length (in): 4 11/16
Depth (mm): 150 Depth (in): $5\frac{7}{8}$ Ceiling Thickness (mm): $10 / 12.5 / 15$ Ceiling Thickness (in): $3/8$ or $1/2$ or $9/16$ Min. Recessing Depth (mm): 170 Min. Recessing Depth (in): $6^{11}\!\!\!/_{16}$ Light Distribution: Downlight Weight (kg): 0.69 Weight (lbs): 1.5	Width (mm): 119
Depth (in): $5\frac{7}{8}$ Ceiling Thickness (mm): $10 / 12.5 / 15$ Ceiling Thickness (in): $3/8$ or $1/2$ or $9/16$ Min. Recessing Depth (mm): 170 Min. Recessing Depth (in): $6\frac{11}{16}$ Light Distribution: Downlight Weight (kg): 0.69 Weight (lbs): 1.5	Width (in): 4 11/16
Ceiling Thickness (mm): 10 / 12.5 / 15 Ceiling Thickness (in): 3/8 or 1/2 or 9/16 Min. Recessing Depth (mm): 170 Min. Recessing Depth (in): 6 11/16 Light Distribution: Downlight Weight (kg): 0.69 Weight (lbs): 1.5	Depth (mm): 150
Ceiling Thickness (in): 3/8 or 1/2 or 9/16 Min. Recessing Depth (mm): 170 Min. Recessing Depth (in): 6 11/16 Light Distribution: Downlight Weight (kg): 0.69 Weight (lbs): 1.5	Depth (in): 5 $\frac{7}{8}$
Min. Recessing Depth (mm): 170 Min. Recessing Depth (in): 6 11/16 Light Distribution: Downlight Weight (kg): 0.69 Weight (lbs): 1.5	Ceiling Thickness (mm): 10 / 12.5 / 15
Min. Recessing Depth (in): 6 $^{11}\!\!/_{16}$ Light Distribution: Downlight Weight (kg): 0.69 Weight (lbs): 1.5	Ceiling Thickness (in): 3/8 or 1/2 or 9/16
Light Distribution: Downlight Weight (kg): 0.69 Weight (lbs): 1.5	Min. Recessing Depth (mm): 170
Weight (kg): 0.69 Weight (lbs): 1.5	Min. Recessing Depth (in): 6 11/16
Weight (lbs): 1.5	Light Distribution: Downlight
	Weight (kg): 0.69
Fixture Finish: SSR / BKV / CWI / CRV / HAB / LIFT / ITA / RLIA / FTG / MVG /	Weight (lbs): 1.5
Tikele Tillian Sak Jak Jewa Tillian Jak Jewa Tillian Jewa	Fixture Finish: SSR / BKV / CWI / CRY / HAB / UFT / ITA / RUA / FTG / MYG /

Fixture Finish: SSR / BKV / CWI / CRY / HAB / UFT / ITA / RUA / FTG / MYG / LOD / PUS / FRO / FUP / KIA / POP / BLS / SPG / MEY / GOH / GUM / CHC / COM / ABZ / JAG / OBR / MOS / ROR

Fixture Material: Aluminum Die Cast

Cut-out Measurements: 114mm / 4 1/2" x 114mm / 4 1/2"

ELECTRICAL

Lamp Type: LED (Zhaga Standard)
Input Wattage (W): 16.5

Total Output Wattage (W): 14

Dimming: Tri-Mode (Non-Dimming and Phase Dimming (120Vac only) and 0-10V Dimming)

Driver Included: No

Driver Location: Recessed Housing

Driver Type: Constant Current - Universal

Driver Class: Class 2

Input Voltage (V): 120 - 277

Constant Current (MA): 350

LED

Number of LEDs: 1

Color Temperature (°K): 2700 / 3000 / 3500 / 4000

Max. Delivered Lumen (lm): 940 / 980 / 1029 / 1050

Nominal Lumen (lm): 1386 / 1438 / 1511 / 1542

CRI: >90 CRI

Lamp Life (hrs): 50000

OPTICAL

Reflector°: 20 / 40 / 60

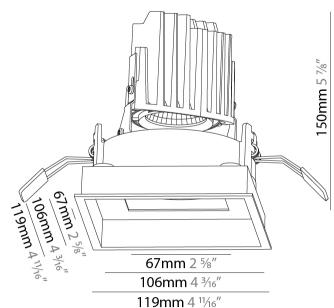
RATINGS AND CERTIFICATIONS

Certified By: Certified for North American Standards

IP rating: IP20

PROJECT	
TYPE	
SPECIFIER	
QUANTITY	
DATE	



















PROJECT
TYPE
SPECIFIER
QUANTITY
DATE

A35371-

For Color / Finish Chart & Symbology see Appendix or product page downloadable area.







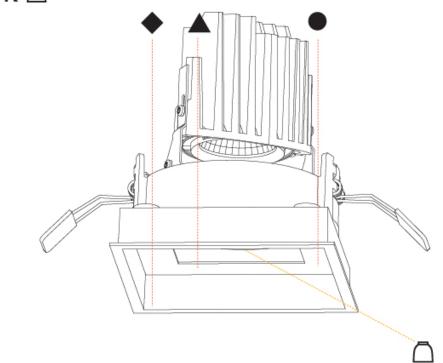












Color	27K	35K	30K	40K	°K
Temperature	2700K	3500K	3000K	4000K	
	20	40		60	
Reflector	20°	40°		60°	

ORDER-EXAMPLE: ♠ ▲ ● °K △

L3XXXX- 02 02 02 30K 20

ÖR ÖR ÖR





BIONIQ SQUARE DEEP COMFORT TRIMLESS

A35533	•	-	-	-	
base number	Finishes (Diamond)	Finishes	Ceiling	Reflector	•

1.To build a product code in our configurator select the specify button on the base model # product page

2. To build a manual product code on this datasheet choose from the options listed below in blue font and add the suffix to the base model #

GENERAL

Series: Bioniq	
Subseries: Bioniq Square Deep Comfort	
Brand: Prolicht	
Division: Architectural	
Mounting Type: Trimless	
Mounting Location: Ceiling	
Subcategory: Downlight	

Mounting Location: Ceiling
Subcategory: Downlight
PHYSICAL
Shape: Square
Length (mm): 106
Length (in): 4 ³ / ₁₆
Width (mm): 106
Width (in): 4 ³ / ₁₆
Height (mm): 150
Height (in): $5\frac{7}{8}$
Ceiling Thickness (mm): 10 / 12.5 / 15 / 25
Ceiling Thickness (in): 3/8 or 1/2 or 9/16 or 1
Min. Recessing Depth (mm): 170
Min. Recessing Depth (in): 6 11/16
Light Distribution: Downlight
Weight (kg): 0.769
Weight (lbs): 1.69
Fixture Finish: SSR / BKV / CWI / CRY / HAB / UFT / ITA / RUA / FTG / MYG /

LOD / PUS / FRO / FUP / KIA / POP / BLS / SPG / MEY / GOH / GUM / CHC /

COM / ABZ / JAG / OBR / MOS / ROR Fixture Material: Aluminum Die Cast

Cut-out Measurements: 120mm / 4 3/4" x 120mm / 4 3/4"

Upon Request: Unique Ceiling Thickness

ELECTRICAL

Lamp Type: LED (Zhaga Standard)
Input Wattage (W): 16.5
Total Output Wattage (W): 14.7
Dimming: Dali Dimming
Driver Included: No
Driver Location: Recessed Housing
Driver Type: Constant Current - 120Vac
Driver Class: Class 2
Housing: See Components
Input Voltage (V): 120
Constant Current (MA): 350

LED

Input Voltage (V): 120
Constant Current (MA): 350

LED

Number of LEDs: 1

Max. Delivered Lumen (lm): 770

Nominal Lumen (lm): 1140

CRI: >90 CRI

Lamp Life (hrs): 50000

Upon Request: RGB-W Tunable White Special Color Temperature Special LED

OPTICAL

Reflector°: 20 / 40 / 60

Upon Request: Special Beam Angles

RATINGS AND CERTIFICATIONS

Certified By: Certified for North American Standards

PROJECT

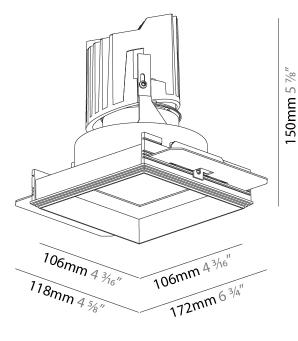
TYPE

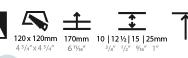
SPECIFIER

QUANTITY

DATE









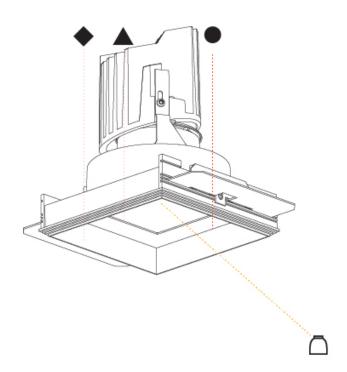
Page 3/10



BIONIQ SQUARE DEEP COMFORT TRIMLESS

A35533-

PROJECT	
ТҮРЕ	
SPECIFIER	
QUANTITY	
DATE	





ZANEEN®

BIONIQ SQUARE DEEP RECESSED

hase numbe

Finishes (Diamond) Finishes (Triangle)

Reflector Options

1.To build a product code in our configurator select the specify button on the base model # product page

2. To build a manual product code on this datasheet choose from the options listed below in blue font and add the suffix to the base model #

GENERAL

Series: Bioniq	
Subseries: Bioniq Square Deep	
Brand: Prolicht	
Division: Architectural	
Mounting Type: Recessed	
Mounting Location: Ceiling	
Subcategory: Downlight	

Division: Architectural
Mounting Type: Recessed
Mounting Location: Ceiling
Subcategory: Downlight
PHYSICAL
Shape: Square
Length (mm): 119
Length (in): 4 11/16
Width (mm): 119
Width (in): 4 11/16
Depth (mm): 150
Depth (in): 5 1/8
Ceiling Thickness (mm): 10 / 12.5 / 15
Ceiling Thickness (in): 3/8 or 1/2 or 9/16
Min. Recessing Depth (mm): 170
Min. Recessing Depth (in): 6 11/16
Light Distribution: Downlight
Weight (kg): 0.592
Weight (lbs): 1.31
Fixture Finish: SSR / BKV / CWI / CRY / HAB / UFT / ITA / RUA / FTG / MYG / LOD / PUS / FRO / FUP / KIA / POP / BLS / SPG / MEY / GOH / GUM / CHC /

 $\label{eq:cut-out-Measurements: 114mm / 4 1/2" x 114mm / 4 1/2"} \\ \textbf{ELECTRICAL}$

Lamp Type: LED (Zhaga Standard)

COM / ABZ / JAG / OBR / MOS / ROR Fixture Material: Aluminum Die Cast

Total Output Wattage (W): 15

Dimming: Dali Dimming

Driver Included: No

Driver Location: Recessed Housing

Driver Type: Constant Current 120Vac

Housing: See components
Input Voltage (V): 120

Constant Current (MA): 350

LED

Number of LEDs: 1

Color Temperature (°K): Warm Dim

Max. Delivered Lumen (lm): 760

Nominal Lumen (lm): 1140

CRI: >90 CRI

Lamp Life (hrs): 50000

OPTICAL

Reflector°: 20 / 40 / 60

Adjustability: Rotational 355°; Tilt 30°

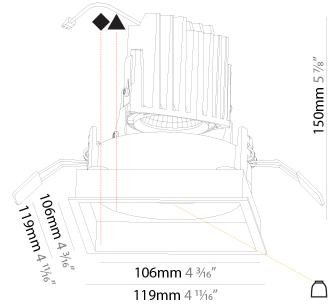
RATINGS AND CERTIFICATIONS

Certified By: Certified for North American Standards

IP rating: IP20

PROJECT			
TYPE			
SPECIFIER			
QUANTITY			
DATE			





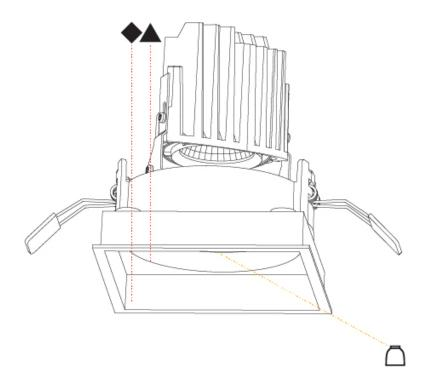




BIONIQ SQUARE DEEP RECESSED

A35552-

PROJECT	
ТҮРЕ	
SPECIFIER	
QUANTITY	
DATE	







A35553	-	-	-	-
base number	Finishes (Diamond)	Finishes (Triangle)	Finishes (Circle)	Reflector

1.To build a product code in our configurator select the specify button on the base model # product page

2. To build a manual product code on this datasheet choose from the options listed below in blue font and add the suffix to the base model #

GENERAL

Series: Bioniq	
Subseries: Bioniq Square Deep Comfort	
Brand: Prolicht	
Division: Architectural	
Mounting Type: Recessed	
Mounting Location: Ceiling	
Subcategory: Downlight	

Division: Architecturat
Mounting Type: Recessed
Mounting Location: Ceiling
Subcategory: Downlight
PHYSICAL
Shape: Square
Length (mm): 119
Length (in): 4 11/16
Width (mm): 119
Width (in): 4 11/ ₁₆
Depth (mm): 150
Depth (in): $5\frac{7}{8}$
Ceiling Thickness (mm): 10 / 12.5 / 15
Ceiling Thickness (in): 3/8 or 1/2 or 9/16
Min. Recessing Depth (mm): 170
Min. Recessing Depth (in): 6 11/16
Light Distribution: Downlight
Weight (kg): 0.656
Weight (lbs): 1.45
Fixture Finish: SSR / BKV / CWI / CRY / HAB / UFT / ITA / RUA / FTG / MYG LOD / PUS / FRO / FUP / KIA / POP / BLS / SPG / MEY / GOH / GUM / CHC /

COM / ABZ / JAG / OBR / MOS / ROR

Fixture Material: Aluminum Die Cast

Cut-out Measurements: 114mm / 4 1/2" x 114mm / 4 1/2"

ELECTRICAL

Lamp Type: LED (Zhaga Standard) Total Output Wattage (W): 15 Dimming: Dali Dimming Driver Included: No **Driver Location: Recessed Housing** Driver Type: Constant Current - 120Vac Housing: See components Input Voltage (V): 120 Constant Current (MA): 350


LED
Number of LEDs: 1
Color Temperature (°K): Warm Dim
Max. Delivered Lumen (lm): 760
Nominal Lumen (lm): 1140
CRI: >90 CRI
Lamp Life (hrs): 50000
ADDICAL

OPTICAL

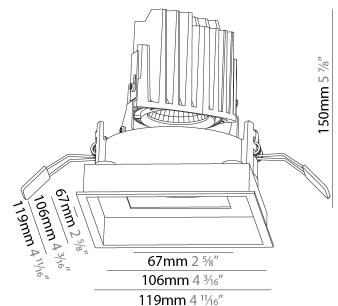
Reflector°: 20 / 40 / 60

RATINGS AND CERTIFICATIONS

Certified By: Certified for North American Standards IP rating: IP20















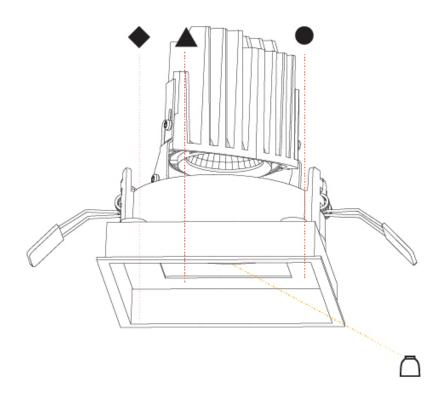






A35553-

PROJECT		
TYPE		
SPECIFIER		
QUANTITY		
DATE		







BIONIQ

COLOR FINISH CHART

PROJECT			
TYPE			
SPECIFIER			
QUANTITY			
DATE	-		

Fixture Finish



Digital: Not all screens are calibrated the same, and therefore, colors will appear differently between screens. **Physical:** When texture is involved, there will be variations in color, character and tone within a product series and between product families.

Gun Metal: No Gun Metal finish is alike. It combines a mixture of transparent and black color particles which ensures a highly individual effect and no luminaire being identical. **Champagne Cream, Copper Mine, Ancient Bronze + Jazz Gold:** These finishes have slight fading from specific powder coating production. Each luminaire will slightly vary.





BIONIQ

LEGEND

					special LED (upon request) PGB_PGBW_tunable
<u></u>	floor-mounted	¥	pivotable	⊛	special LED (upon request) RGB, RGBW, tunable, gold+, meat+, art+, fashion+
7	wall and ceiling: recessed and surface mounted	C	rotating	0	warm dim / natural dimming LED
$\overline{\uparrow}$	ceiling-mounted and wall-mounted	Œ	illuminate tilted	0	rechargeable battery powered
\rightarrow	wall-mounted	I	color of suspension cable		fixture with natural vivid LED (upon request)
Y	omni-directional light distribution	1	length of suspension cable	CRI	color rendering index
$\dot{\Delta}$	direct light distribution		reflector degree selection	(K)	color temperature
X	direct/indirect light distribution	s s	super spot	LM	lumen (luminous flux)
Y	indirect light distribution	*	lens	₩	efficacy (lumens per watt)
	asymmetric light distribution	8	lens pack	UGR	Unified Glare Rating (UGR) range from 5-40
	aura light distribution	0	shine ring	*	marine grade (AISI 316 stainless steel)
R	round wall or ceiling cut-out	0	integrated shine ring with diffuser	3	walk on
Z)	square wall or ceiling cut-out		free individual colors 01-29	②	drive on
4	the supplied jig specifies the cutout dimensions	Ĉ	individual colors: 00 (free of charge), 01-25 (extra charge)	DSC	Dark Sky Compliance
□ ←,→	minimum distance (meters) lamp - object	♦	luminaire part to be colored (F1)	Ġ	Americans with Disabilities Act (less than 4" off the wall located between 27"-84" from floor)
$\hat{\pm}$	recessed depth		luminaire part to be colored (F2)		lamp protected against explosion
<u></u>	ceiling thickness in mm	•	luminaire part to be colored (F3)		blown glass using traditional methods by master glass blower
1	ceiling thickness selection		luminaire part to be colored (F4)	● ⑨	acoustic material
	dimmable DP (phase), DV (0-10V), DD (dali), DS (step-dim)	•	luminaire part to be colored (F5)		protection class I, protection insulation
C. CO	included or excluded LED driver/transformer/ control gear	•	color of 3-circuit adaptor		protection class II, protection insulation
8	separately switchable	\odot	indirect diffuser	. .	ETL Certified to UL and CSA Standards
9	sensor	0	direct diffuser	շ (Մը) us	UL Certified to UL and CSA Standards
	remote control	(1)	ball-proof (upon request)	® :	CSA Certified to UL and CSA Standards
9	available upon request	O	accessory	②	Certified for North American Standards

IP RATING

IP20	protected against ingress of solid bodies greater than 12.5mm (finger)
IP33	protected against ingress of solid bodies greater than 2.5mm protected against sprays of water up to 60 degrees from the vertical (rain)
IP40	protected against ingress of solid bodies greater than 1mm (wire) no protection against the ingress of moisture
IP43	protected against ingress of solid bodies greater than 1mm (wire) protected against sprays of water up to 60 degrees from the vertical (rain)
IP44	protected against ingress of solid bodies greater than 1mm (wire) protected against water splashed from all directions
IP54	protected against limited ingress of dust (wet rooms/covered outdoor areas) protected against water splashed from all directions
IP65	protected against ingress of dust protected against jets of water
IP66	protected against ingress of dust protected against powerful jets of water or heavy seas
IP67	protected against ingress of dust protected against immersion of water between 15cm - 1m for 30 minutes
IP68	protected against ingress of dust protected against immersion of water under pressure for long periods

IK RATING

above the surface)

IK02	above the surface)
IK03	protected against 0.35 joules impact (equivalent to 0.25kg mass dropped from 140mm above the surface)
IK04	protected against 0.5 joules impact (equivalent to 0.25kg mass dropped from 200mm above the surface)
IK05	protected against 0.7 joules impact (equivalent to 0.25kg mass dropped from 280mm above the surface)
IKO6	protected against 1 joules impact (equivalent to 0.25kg mass dropped from 400mm above the surface)
IK07	protected against 2 joules impact (equivalent to 0.5kg mass dropped from 400mm above the surface)
IK08	protected against 5 joules impact (equivalent to 1.7kg mass dropped from 300mm above the surface)
IK09	protected against 10 joules impact (equivalent to 5.0kg mass dropped from 200mm above the surface)

protected against 20 joules impact (equivalent to 5.0kg mass dropped from 400mm above the surface)

protected against 0.14 joules impact (equivalent to 0.25kg mass dropped from 56mm

protected against 0.2 joules impact (equivalent to 0.25kg mass dropped from 80mm